



DENER MAKİNA SAN. TİC. LTD. ŞTİ.

**C** +90 352 321 13 50 🐵 +90 352 321 13 53 Semerkent Mahallesi Bölükler Küme Evler 538 İncesu/KAYSERİ 🗞 www.dener.com



www.dener.com







# INDEX

#### FIBER LASER CUTTING MACHINE

- 04 Desing
- 08 Cnc Controller & Software
- 10 Laser Cutting Head
- 12 Technologies
- **16** Equipments
- 22 Technicial Specifications



### About Us

Dener Makina is a leading global provider of high-quality solutions for the sheet metal processing business. DENER MAKINA, was established in 1974, in Kayseri / TURKEY. It is manufacturing sheet metal working machines like Fiber Laser Cutting, Servo Electric Press Brake, Ball Screw Press Brake, Hydraulic Press Brake, Hybrid Press Brake, NC - CNC Hydraulic Shears and Plasma Cutting machines.

Dener Makina's headquarters are located in the industrial and freezone area in Kayseri (Turkey). The factory area is 1.300.000 m2, with ± 155.000 m2 closed area. Machine development and production is done 100% in house with ± 500 qualified employees. Additional sales and service locations are located in Istanbul (Turkey), Stuttgart (Germany) and Illinois (USA). Dener Makina is actively represented by its dealers and agents in more than 80 countries. 85% of the production is been exported to the global market.

Since it's beginning, Dener has the philosophy of production with the best quality and latest technology. It crowns this with the ISO 9001 Quality Management System and following European Safety Standards.





## **DESIGN ADVANTAGES**

## OUR NEW APPROACH TO LASER CUTTING MACHINES

Our new design model is far better than the conventional design. The Y bridge hangs from the X bridge. This implementation allows the laser head to be more dynamic with much higher acceleration. In this way we eliminated the requirement of double motors to drive the Y bridge. A big X axis motor is placed in the middle of Y bridge thus allowing X axis motion to be driven by a single servo motor.

## ADVANTAGE OF SMALL PLACEMENT AREA

The new design has a considerable narrower width. The palette changer unit is placed near the machine and the laser unit is placed inside the machine, thus allowing the machine to fit into a far smaller area in comparison to conventional machines.

## SHORT INSTALLATION DURATION AND EASILY TRANSPORTABLE IN A SINGLE CONTAINER


Installation and implementation duration is fairly short since the electric board, laser unit, pneumatic board and all connections are implemented on the main unit. This new approach has considerably decreased the length of the machine and allows easy transportation of all machine parts including palette in a single rigid container


## SERVICE AND MAINTENANCE ADVANTAGE

Wide doors on both sides of the machine allow easy access to all parts of the machine. Thus, service and maintenance work can be easily performed. Automatic oiling is performed in rack and linear rail system. The automatic oiling system eliminates the need for manual oiling procedure which was supposed to be performed by the operator.

## HIGHER EFFICIENCY AND LOWER ENERGY CONSUMPTION

Thanks to the design, the X axis motion is performed with a single servo motor which reduces frictional losses and the mass of the Y axis is fairly reduced. The new machine is 35% more efficient than its conventional counterpart







## The Laser Solution That Matters For You.



## **ADVANTAGES OF FIBER LASER**

- Fiber laser requires less maintenance

- Less gas consumption.Lower cycle time.
- 100,000 hours of diode life.



**Better Environment Better Tomorrow** 

## **DENER FIBER LASER FL-SERIES**

Fiber laser can precisely cut various metal sheets including AL(Aluminium), CU(Copper), Bronze. The speed of cutting is higher for thin metal sheets.
The beam intensity is high.

Fiber laser requires less cooling operation.
Laser beam is directed to the laser head from the resonator via fiber optic cable.
Fiber laser energy efficiency is 40%. CO2 energy efficiency is 10%.
Fiber laser cuts faster in comparison to CO2 laser of same power.

• No maintenance cost for laser rezonator • Cutting with compressed air is possible.







www.dener.com

## FANUC CNC CONTROLLER



Fanuc 31i-LB CNC Controller series is utilized in our Dener FL Fiber laser cutting machines. Fast communication due to higher number of data lines, Fanuc is much faster than the rival CNC units. The number of parts that can be processed is much higher with Fanuc.

The CNC control unit has a maximum of 24 axes that can be integrated into the system to control replacement automations, pipe cutting mechanism etc. Other optional functions can be accessed from a single CNC controller.



Manual handwheel makes the work easier for the operator.

## **ADVANTAGES**

#### Advanced Hardware

Sophisticated hardware system is thin, fast and highly reliable combined with ultra-fast processor. Fiber cables are used in the CNC internal data bus system for high speed data transfer.

Manual Handwheel

#### High Speed, High Sensitivity and Advanced Processing Technologies

High speed and high precision machining technology as well as servo drives Convenient axis positioning and precision.

#### Advanced Remote Access and Control System

Easy access to CNC control and machine via internet from personal computers.

#### High Security and Maintenance Ease

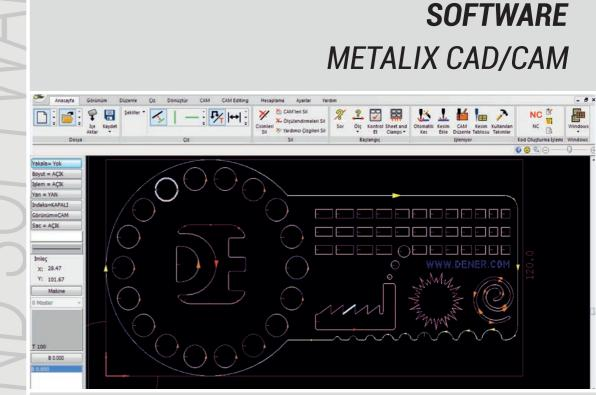
Reliable hardware system ensures stable operation even in harsh factory environment.

#### Windows Based Operating System

An advanced CNC and PC combination thanks to the Fanuc panel high-speed interface

#### Cutting with Compressed Air

Dener FL Series Laser machines cuts with oxygen and nitrogen along with air Due to different possible cutting options. The gas system has pressure sensors and sump holders for all gas inputs. Cutting thin sheets with compressed air provides a cost advantage compared to cutting with oxygen and nitrogen, it also provides speed advantage compared to oxygen cutting. Air drying system to dry the pressurized air is included as a standard machine part, it is necessary for cutting with air.



Combined advanced technology with design, automatic and manual processing, automatic positioning, NC code generation, graphic simulation and machine connection (DNC) features, Metalix "cncKad" for sheet metal industry provides precise solutions.

## Dener & Metalix Joint Work

- implemented.
- a few seconds (optional)

- a high placement efficiency.

- of the used sheet and settled parts.
- of your dreams into reality.



Laser input-output management, fast piercing (blasting), laser motion control, edge binding, marking, film burning, fly cutting, cool cutting and many different functions have been

With the AutoNest Pro feature, you get the best possible placement of sheet metal in

Flexible and highly controlled operation is possible with the placement (AutoNest), cutting (Cnckad) and simulation (NC) of parts which can work independently in 3 different sections. In addition to the advanced automatic layout feature, you can copy, move, rotate, duplicate, align etc. You can also effectively use powerful manual layout commands that keep you one step forward. You can automatically place your parts of differing dimensions and achieve a minimum layout for

With its powerful drawing infrastructure, you can draw 2D-dimensional drawings in short, practical ways. Metalix has an effective import feature for DXF, SWG, IGES, CADL, GEO and other standard file formats. It also includes support for mm / inc based files and layers.

The CAD link module makes it possible to transfer parts via single-click to 3D CAD, CNCKAD. (optional) It allows you to export your parts and layouts, or to copy layouts to another product tree, and to stay one step ahead with the fast transition feature between layouts.

You can see the exact cut times in the placement report as well as the size and weight information

With comprehensive documentation, every stage from settlement to production is supported. It allows you to use all the features of your machine.

With Metalix you can get the best performance from your machine, you can easily turn the designs



## LASER CUTTING HEAD

The Precitec cutting head is the world leader in fiber laser heads. Our dynamic laser cutting machine uses ProCutter, a lightweight and intelligent cutting head. Thanks to integrated distance sensors, it provides controlled cutting even at high speeds. The lens in the automatic cutting head is protected by the protective glass so that it is not affected by the particles formed during cutting. The robust and dust-proof body structure provides a long working life to the head.

### LED INDICATORS

Indicates the system status. Focus lens status, collimator lens temperature, pressure and protective glass temperature and pollution status



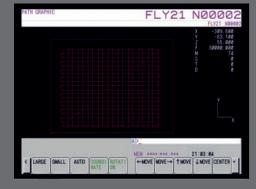
## **EFFICIENT, FLEXIBLE, ECONOMIC CUTTING HEAD**

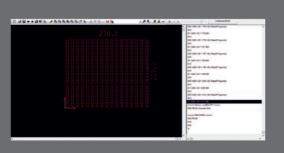
- Vibration-free motion and high precision cutting quality even at high speeds.
- Lightweight and slim design for high acceleration and cutting speed.
- High quality cuts are achieved by keeping the cutting height constantly maintained by the capacitive sensor in the head.
- Thanks to the protective glass placed in the head, the focusing lenses are protected.
- Thin and thick sheets can be cut at the best quality thanks to the automatically adjusted focus distance.
- With the application installed on mobile devices, lens temperature, protective glass temperature, intracranial pressure, cutting gas pressure value and focal distance values can be monitored by wireless connection.
- Thanks to the LED status indicator, various statuses of the head can be monitored according to the colors of the LEDs.



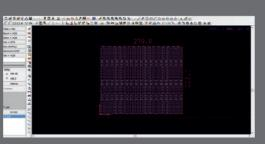
## TECHNOLOGY

## FLYCUT





The fast and intelligent communication system between laser head and control unit enables the laser head to make very rapid moves. In Fanuc fly-cut system, laser head can cut in a particular axis without the need to lift the head. That means the laser head can cut all the holes on a single axis by opening and closing the laser at a very high speed without lifting the laser head. This reduces the production time.



## FROG JUMP

When going from one to another cutting part, the head makes the fastest move with the shortest and softest move.

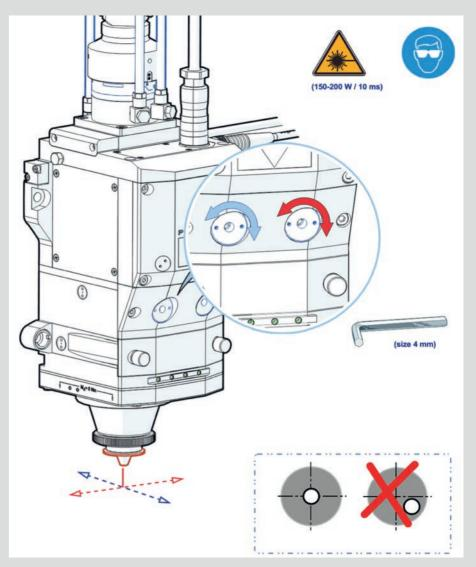
## CORNER BRAKE AND DRAIN CONTROL

In our Dener FL Series machine, corner control is used to avoid corner deformation during the transition from the X axis to the Y axis in thick materials.

## **RESTART FROM THE LAST POSTION**

If the alarm condition is remedied after the machine is stopped or the cutting operation is paused by the operator in case of any alarm, and it is desired to continue the remaining operation, the machine can be resumed from where it was left.

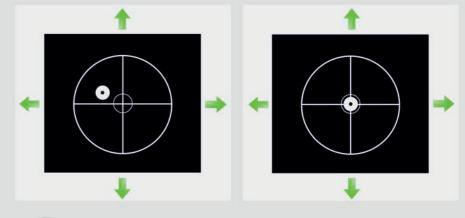




## AUTOMATIC BEAM CENTERING

Traditional method of laser centering. The method involves the operator to paste a cello tape over the nozzle head and then press the shooting button. This results in a pattern on the cello tape which is read by the operator using a lens. The diameter of the pattern lies between 1-3 mm which is so small to be easily read by human eye. Thus it leads to errors and makes this job quite tedious and difficult. Sometimes it can take few hours to perform this operation.


New method involving computer vision, in the new method a camera is utilized to monitor the position of the laser beam in the real time. And laser centering is performed via motors. Thus makes the job very easy and free of human interference. The result of the new method are far more accurate. Automatic beam centering system is developed by Dener R&D department and is patented by Dener, hence is not available with any other fiber laser machine. (Optional)







## **TECHNOLOGY**



## CAMERA BASED AUTOMATIC SHEET MEASUREMENT SYSTEM


Automatic sheet measurement system is a standard system in this machine. The system automatically finds the location and orientation of the sheet, also it finds the size of the sheet so that the user can be sure if the desired cutting part will fit the sheet or not. As shown in the picture above, if the part size is smaller than the sheet, it is indicated by green color stating that the part can fit in that particular sheet. If the part is bigger than the sheet, it is indicated by red color border and cutting cannot be performed on that sheet. The yellow colored rectangle defines the size of the cutting part.


The computer vision based system can find the length and breadth of the sheet along with the starting point in few seconds. Also the shape of the sheet is not important. The sheets can be reused without the need for a proper rectangular shape, also it can be located at any part of the cutting vicinity

Also the part can be placed manually at any desired angle at any part of the sheet. This system is a unique system developed by Dener R&D department.

## **REAL TIME AUTO NESTING**

Auto nesting can be performed directly from the screen. Also undesired parts can be deleted. As shown below, small pieces can be nested on pre used sheets and cut directly from the operator screen.






Waste Sheet Separation System waste part directly from screen.



Real Time Nozzle Status Nozzle status is displayed on the screen. If the nozzle loses its circular shape change nozzle message is displayed on the screen.







Separating used part from main sheet was never so easy. With Dener Camera System you can separate



Remote Machine Monitoring The machine can be accessed remotely, cutting can be monitored and problems solved. Thanks to 4 cameras available on the machine.

## EQUIPMENT



#### ■ IPG LASER SOURCE

The Power range of resonator source is between 500W and 6 kW. As the power increases so does the cutting speed and capacity respectively.



CHILLER Continuously communicates with chiller and laservia CNC control unit and follows the optimal working temperature for the cutting head.Compact cooling system for laser resonator and the linear motors.




#### REFRIGERATED TYPE AIR DRYER

The air dryer is a standard equipment in the machine. Necessary for long and efficient working of filter and machine.



#### FANUC REZONATOR (Advantages)

Fanuc Serial Servo Bus (FSSB) enables direct and high-speed oscilator control (communication speed 32,25 µs) Edge cutting function, gap control, minute laser output control function. Beam reflection protection function. High quality and long life laser module.




#### FILTER

It provides a healthy working environment by absorbing smoke, dust and small particles formed during cutting. The vibrating dust collection filter is fully automatic. It runs automatically when cutting is started.



LASER SAFETY WINDOWS The machine has latest technology guard windows. It allows the operator to monitor the cutting process safely.



EASY ACCESS SIDE DOOR








#### AUTOMATIC LUBRICATION

Thanks to this system, the need for lubrication is eliminated without stopping the machine at any time, the system performs automatic lubrication depending on the running time.



NOZZLE CLEANING AND CALIBRATION Automatic cleaning of sheet metal parts adhering to the nozzle during cutting is necessary for good quality and rapid cutting. Dener FL Series Fiber Lasers has a programmed automatic nozzle cleaning that is performed after a certain number of piercing (blasting).




A user friendly and fast door is always helpful for emptying and loading the palette. Service and maintenance work can be easily performed.

## EQUIPMENT



SUPERSTOCK SYSTEM Low weight, high acceleration and speed capability.




## **BODY STRUCTURE**

After all static and dynamic analysis welded construction and welding operations, stress relieving process is applied to create one piece and strong body structure. In the main body, the x-axis movement is provided by a single motor. This allows the machine to go faster.

#### 6 CELL VACUUM & FILTER SYSTEM

/acuum and filter system in laser cutting system are of great importance in terms of cutting qua human and environmental health and machine pleaning. For an efficient vacuum system the



## the change is less than 25 seconds.



There are slag trolleys to collect small pieces that fall easily during the cutting process. CNC controlled conveyor can be included as an option.





thanks to servo motors and hydraulic system. The total duration of

www.dener.com

## PRODUCTIVITY

#### DESIGNED FOR LOW ENERGY CONSUMPTION

Thanks to the advantages coming from the FL3015 design, it provides up to 35% energy savings compared to its peers.

#### LED LIGHTING

The internal and external lights that are continuously open on the machine are made with low consumption and long life LEDs. Another measure taken to reduce overall electricity consumption.

#### GAS SAVING WITH ECONOMIC MODE OPTION

There are two modes in the program, economical and fast mode. The fast mode focuses on the shortest cutting time, while the economical mode closes the cutting gas to avoid unnecessary gas delivery in idle movements. Thus, the most economical cutting can be achieved.

#### EASY TO USE GUI

Machine use is facilitated by the use of batch commands, which significantly shortens the time spent on the program. It is quite easy to adapt the program to many languages and switch between them...

#### 6 CELL EFFECTIVE VACUUM SYSTEM

Cutting table is divided into 6 cell vacuum regions and the cell near the laser head is opened producing a strong suction in the required region. The vacuum cells are opened immediately when the head reaches the relevant cell, and the vacuum of the passing cell is closed with some delay.

## **EASE OF USE**

#### WIDE LANGUAGE SUPPORT

Many languages are supported in the program and language can be switched between.

#### HANDWHEEL

There is a hand wheel for precise axis motion settings on the machine. It is very useful when precise positioning is required to remove small cuts from remaining portions of used metal sheets.

#### AUTOMATIC CUTTING PARTS RECOGNITION, FIND, AND DRAWING

With the help of the sensors on the cutting head, the starting point, angle of the placed part on the pallet are found easily and quickly.

#### **RESTART CUTTING FROM LAST POINT**

If the machine is stopped or paused due to any reason, the cutting from the desired point can be started again.

#### **OPERATION WITH THE DESIGNED CAD / CAM PROGRAM**

The machine can be easily integrated into one of the CAD / CAM programs Metalix, Lantek, Radan or similar that the customer can choose according to the request.

## SECURITY

#### PROTECTING THE CUTTING HEAD

If the cutting head is struck by a piece or palette, or if it is about to struck, the machine is paused immediately and the cutting head is prevented from being damaged by impact. After the machine stops, once the hampering conditions have been cleared by the operator the cutting process can be resumed by pressing the start button.

#### PROTECTIVE GLASSES

To prevent damage due to laser beam reflection, the windows on the front doors are made of laser obstructing material

#### EMERGENCY STOPS

There are 7 emergency stop buttons on the machine, 1 on the pallet changer, 1 on the laser unit and 1 on the hand wheel. If any of these are pressed, the current movement and the laser light will pause. After the reset process, operations can resume where they were left.

#### LASER SAFETY BARRIERS

Protective laser barriers are used to prevent injury in case someone enters the restricted area during pallet change. The pallet stops immediately if someone crosses the laser barriers. The pallet change operation can be continued in the desired direction either inside or outside the machine once the obstruction is removed and reset button is pressed.

## MAINTENANCE AND SERVICE

#### **REMOTE CONNECTION ON THE INTERNET**

If the machine is connected to the internet in an emergency or necessary situations, all kinds of information related with malfunction can be viewed remotely. Remote service engineers can find the cause of error, alarm history and change parameters if necessary. Any kind of program update on the system can be performed via internet.

#### FAST SERVICE TEAM

Qualified service engineers solve any problem in shortest possible time.

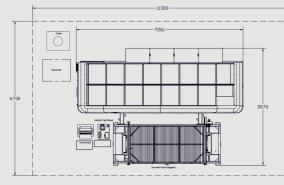
#### EASY ACCESS TO THE MACHINE IN DESIGN

The fact that the front and rear doors of the machine can be opened makes it possible to service the machine quickly and easily. This design also allows the operator to easily perform cleaning and maintenance operations.

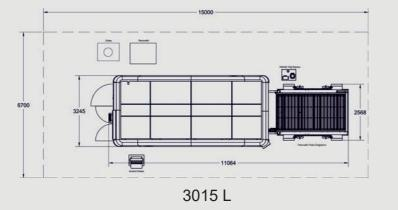
#### AMPLE SPARE PARTS

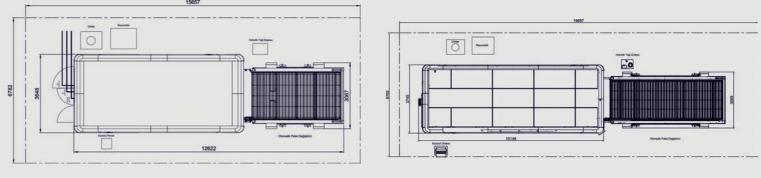
Due to the ongoing mass production, spare parts are always available.





3015 S







DENER FIBER LASER		FL-3015-S	FL-3015-L	FL-4020-L	FL-6020-L	LINEAR
X Axis Movement Stroke	mm	3200	3200	4250	6200	4250
Y Axis Movement Stroke	mm	1530	1530	2040	2040	2040
Z Axis Movement Stroke	mm	130	130	130	130	130
Net Cutting Dimensions	mm	1530 X 3050	1530 X 3050	2040 X 4050	2040 X 6050	2040 X 4050
X,Y Axes Positioning System		Rack System	Rack System	Rack System	Rack System	Linear System
Z Axis Positioning System		Ball Screw				
Max X,Y Axis Speed	m/min	120	120	120	120	170
Max Resultant Speed	m/min	170	170	170	170	240
Max Z Axis Speed	m/min	50	50	50	50	50
X,YAxes Max Acceleration	G	2	2	1,7	1,7	3
Z Axis Max Acceleration	G	3	3	3	3	3
Positioning Accuracy	mm	0,05	0,05	0,05	0,05	0,05
Repeatability Accuracy	mm	0,02	0,02	0,02	0,02	0,02
Loading Capacity	kg	2500	2500	4000	6000	210
Palette to Palette Change Time	s	20	25	30	45	Varies by model
Assist Gases		Oxygen, Nitrogen, Compressed Dry Air	Oxygen, Nitrogen, Compressed Dry Air	Oxygen, Nitrogen, Compressed Dry Air	Oxygen, Nitrogen, Compressed Dry Air	Oxygen, Nitrogen, Compressed Dry Air
Gas Pressure Range	bar	Oxygen:0-10, Nitrogen:0-25, Air: 10-25	Oxygen:0-10, Nitrogen:0-25, Air: 10-25	Oxygen:0-10, Nitrogen:0-25, Air: 10-25	Oxygen:0-10, Nitrogen:0-25, Air: 10-25	Oxygen:0-10, Nitrogen:0-25, Air: 10-25
Control Panel Screen Size	inch	21,5	21,5	21,5	21,5	21,5
Control Panel Screen Resolution		1920-1080	1920-1080	1920-1080	1920-1080	1920-1080
Voltage	V	400	400	400	400	400
Machine Dimensions	mm	5100-7260-2520	3340-7640-2511	3844-8412-2511	3844-10410-2511	Varies by model
Palette Dimensions	mm	2567-3384-1006	2567-3384-1006	3068-4383-999	3068-6383-999	Varies by model
Total Weight	kg	14000	16500	22000	26500	Varies by model

DENER HAS THE RIGHT TO MAKE MODIFICATIONS IN TECHNICAL PROPERTIES WITHOUT GIVING ANY NOTIFICATION



6020 L

\* FILTER WEIGHT AND RESONATOR WEIGHT INCLUDED IN TOTAL WEIGHT.